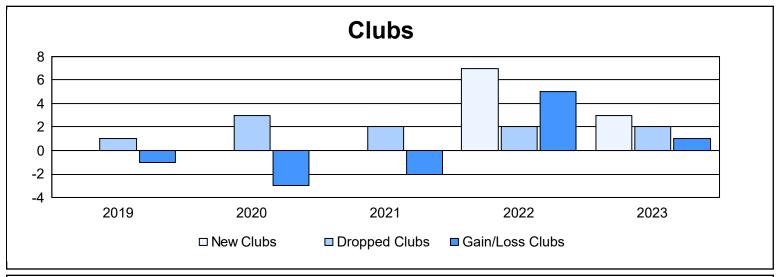
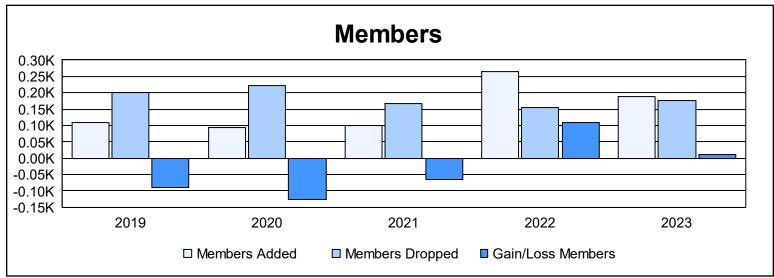
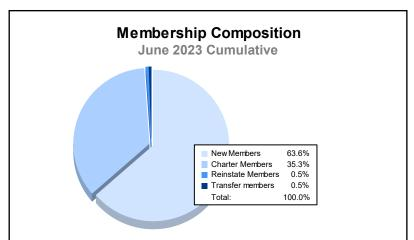
District 332 A

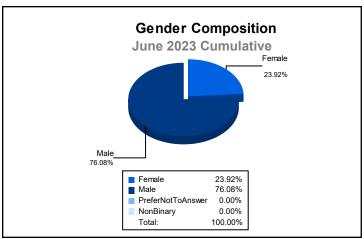
As of June 2023 Cumulative

Year	New Clubs	Dropped Clubs	Gain/ Loss Clubs	New Members	Charter Members	Reinstate Members	Transfer Members	Total Member Added	Total Members Dropped	Gain/ Loss Members
2018-2019	0	1	-1	108	0	2	0	110	200	-90
2019-2020	0	3	-3	90	0	2	3	95	221	-126
2020-2021	0	2	-2	92	0	2	6	100	166	-66
2021-2022	7	2	5	70	183	3	8	264	156	108
2022-2023	3	2	1	119	66	1	1	187	176	11
Average	2	2	0	96	50	2	4	151	184	-33









MBR0065 Page 2 of 2 12/8/2023 4:45:30PM